



No.13 PRT2 Timing Belt Ring Slides, Pulleys and Belts

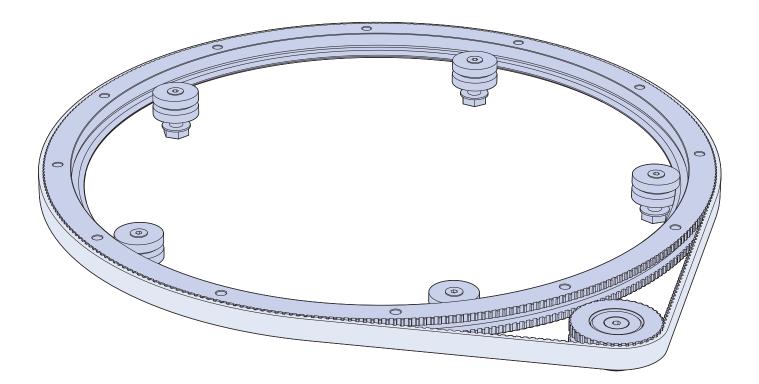
HepcoMotion's popular PRT2 ring slide range provides the standard solution for many rotary motion requirements, and offers rings with internal and external gears as well as plain versions in steel and stainless steel.

Toothed timing belts are also widely specified for driving rotary motion, and so Hepco has introduced a range of ring slides which are modified with a timing pulley profile.

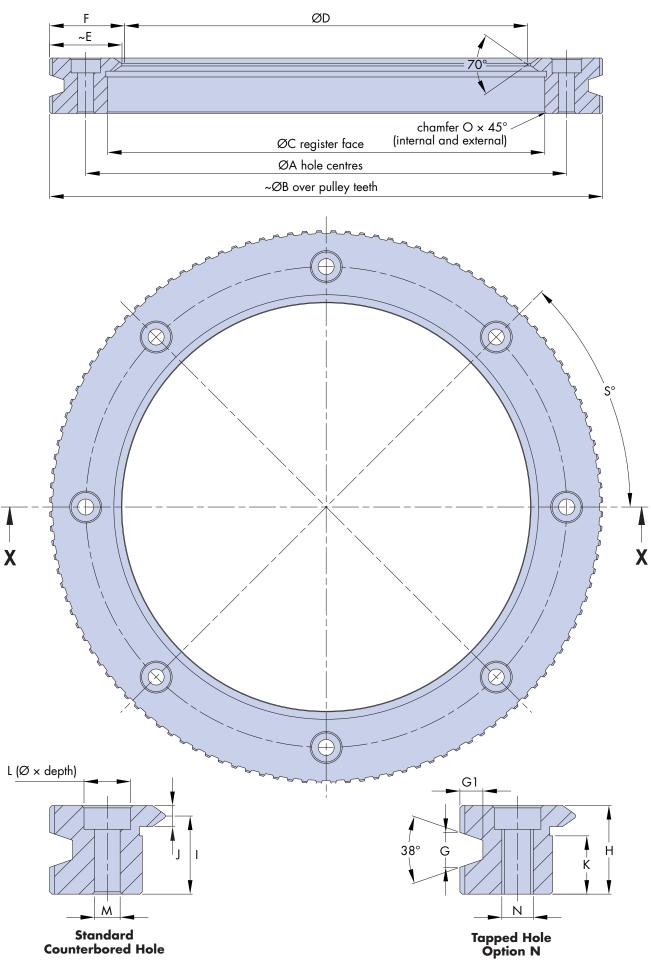
The Hepco design has a self aligning V groove in the pulley which eliminates the need for flanges. The combination of timing belts with Hepco ring slides offers important features and benefits:

- High driving force & speed up to 5m/s peripheral speed
- Accurate / low backlash
- Quiet
- Clean
- Maintenance free do not require lubrication or re-tensioning

The standard range of timing belt rings includes 6 sizes from 190 to 826mm in diameter, with larger versions available to special order. To complement this range of rings, Hepco will supply compatible timing pulleys and timing belts made to the exact length requirements of your application.



Data & Dimensions



Standard **Counterbored Hole**

Data & Dimensions

HepcoMotion timing belt ring slides are manufactured from high quality steel, zone hardened on the V edge and precision ground on all faces except the teeth. A datum register face is provided internally for ease of location. Customers may also choose the tapped hole option 'N' which enables the ring slide to be bolted from below. Stainless steel ring slides are available for customers requiring corrosion resistance.

HepcoMotion timing belt ring slides have a similar design and are interchageable with the popular PRT2 range of internal single edge ring slides as shown in the PRT2 catalogue III 30-31. Please visit **www.HepcoMotion.com/PRT2datauk** to download a copy, or contact Hepco for a printed version.

The design of each timing belt ring is identical to the PRT2 equivalent except the timing belt versions are wider (to suit available timing belts) and the outside diameters are larger to accommodate numbers of teeth which facilitate whole number gearing.

Dimensions A, C, D, J, L, M, N & O are the same for both ranges.

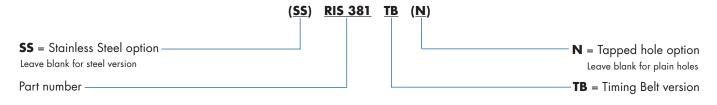
For applications requiring bigger or stronger components, timing belt versions of the rings in the HDRT (Heavy Duty Ring) range are available on request. Please visit **www.HepcoMotion.com/HDRTdatauk** to download a copy of the HDRT catalogue, and contact Hepco to request the timing belt variant.

Part Number	For use with bearing (Ø)	A ±0.2	В	C Register ∅		D	E ~	F	G	G1	н	I ±0.025	J	К	L
RIS 190 TB	J25	165	189.8	150	±0.039	139.26	24.7	25.25	7	5	19	16.75	4.5	12.5	10 x 5.2
RIS 285 TB	J25	261	285.3	246	±0.041	235.26	24.4	25.00	7	5	19	16.75	4.5	12.5	10 x 5.2
RIS 381 TB	J25	357	380.8	342	±0.044	331.26	24.2	24.75	7	5	19	16.75	4.5	12.5	10 x 5.2
RIM 483 TB	J34	461.5	482.6	442.5	±0.046	423.76	28.9	29.43	7	5	19	16	6	10.5	11 x 6.2
RIM 635 TB	J34	606.5	635.4	587.5	±0.048	568.76	32.8	33.32	7	5	19	16	6	10.5	11 x 6.2
RIL 826 TB	J54	788	825.7	760	±0.051	733.26	45.7	46.24	14	7.5	28	23.5	9	16	18 x 10.3

м				Timin	ng Pulley D	etails	Compatible Timing	Number of holes	Holes within ±0.2 of true position	Â	Part
	DIN912 (not supplied)	Ν	ο	Tooth Form	Pitch (mm)	No of teeth	Belt*	(R=360°)	S°	kg~ (R=360°)	Number
5.5	M5	M8	0.5	AT5V	5	120	16AT5VK6 XXXX	8	45	1.42	RIS 190 TB
5.5	M5	M8	0.5	AT5V	5	180	16AT5VK6 XXXX	8	45	2.22	RIS 285 TB
5.5	M5	M8	0.5	AT5V	5	240	16AT5VK6 XXXX	12	30	2.98	RIS 381 TB
6.8	M6	M8	0.5	AT5V	5	304	16AT5VK6 XXXX	12	30	4.24	RIM 483 TB
6.8	M6	M8	0.5	AT5V	5	400	16AT5VK6 XXXX	16	22.5	6.72	RIM 635 TB
11	M10	M16	1.0	AT10V	10	260	25AT10VK13 XXXX	16	22.5	17.4	RIL 826 TB

*XXXX is the length. See next page.

Ordering details:

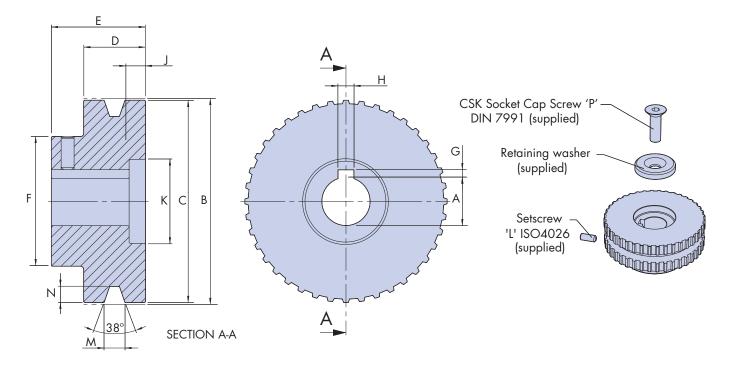


Timing Pulleys & Belts

HepcoMotion timing pulleys are compatible with timing belt rings, and are available in 3 sizes to provide a whole number ratio for most ring and pulley combinations.

Timing pulleys are made from stainless steel as standard, with a precision bore and keyway, and come complete with retaining washer, countersunk socket cap screw, and set screw, to secure the pulley to a drive shaft.

Timing belts have a polyurethane construction with high tensile steel tension cords. They have a the high strength AT tooth profile and a self aligning V guide. Belts will be made up to the exact length which is required, with a welded joint. Joint less belts which take higher loads, are available to special order.



Part Number	Tooth Form		No of Teeth	A H7	В	с	D	E	F	G	н	J	к	L	M	N	Р	O kg~
TPAT5VK6T30	AT5VK6	5	30	15	47.75	46.53	19	29	30	2.3	5	5	26	M4	6.5	5	M6x20	0.22
TPAT5VK6T40	AT5VK6	5	40	15	63.66	62.44	19	29	40	2.3	5	5	26	M4	6.5	5	M6x20	0.46
TPAT10VK13T20	AT10V13	10	20	20	63.66	61.84	28	38	40	2.8	6	6	35	M5	13.5	7.5	M8x20	0.53

Ordering details: Pulley

• /	112	AISYKO	<u>130</u>
TP = Timing Pulley			T30 = Number of teeth
Tooth Form			
Ordering details: Belt	<u>16</u>	<u>AT5VK6</u>	<u>L1320</u>
Timing belt width in mm: 16 for AT5 belts and 25 for AT10			Belt Length in mm - multiple of tooth pitch
Tooth Form			
HepcoMotion [®] , Lower Moor Business Park,			
Tiverton Way, Tiverton, Devon, England EX16 6TG			
Tel: +44 (0) 1884 257000			
Fax: +44 (0) 1884 243500			
E-mail: sales@hepcomotion.com			

INVESTOR IN PEOPLE

Web: www.HepcoMotion.com